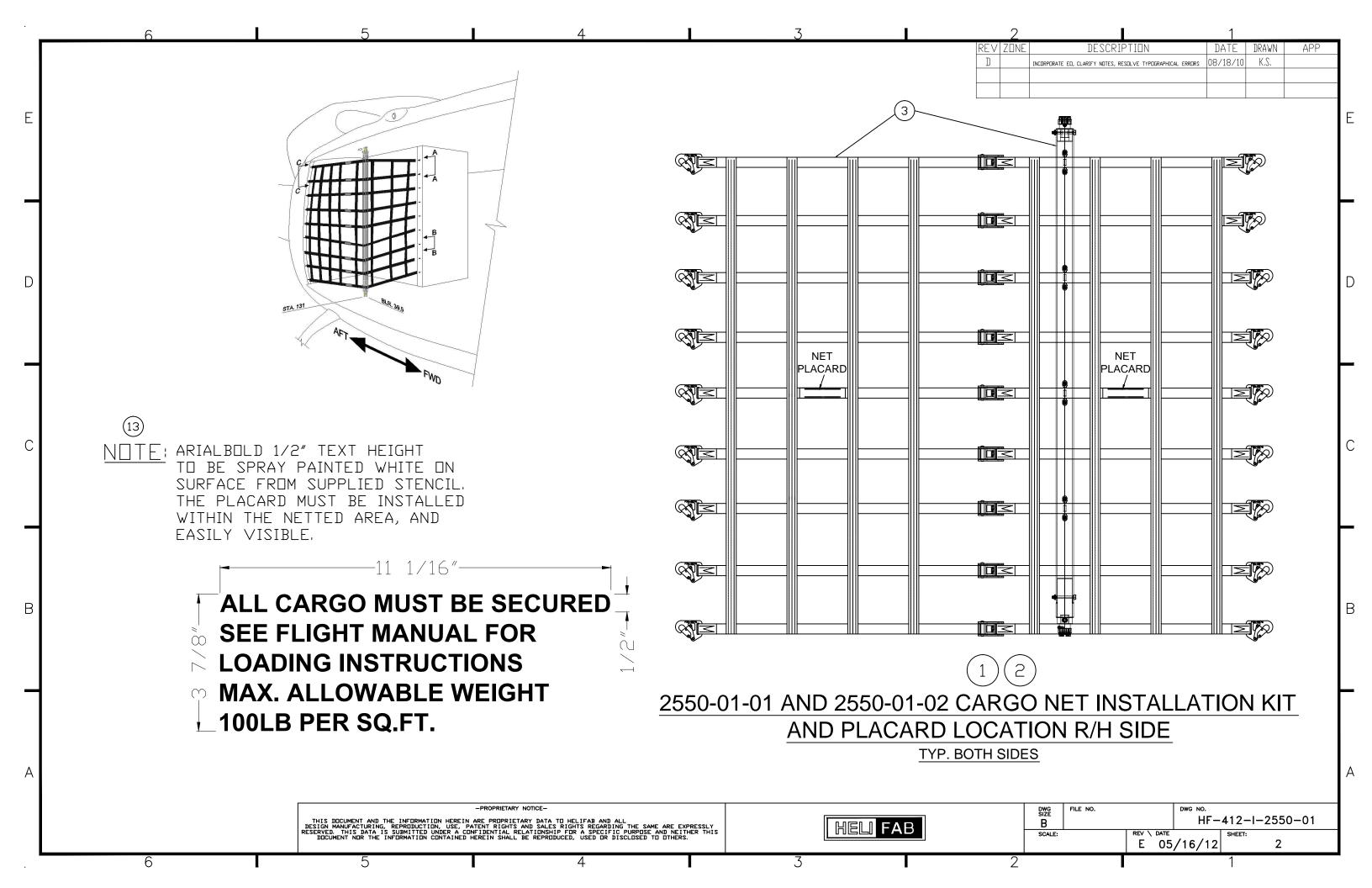
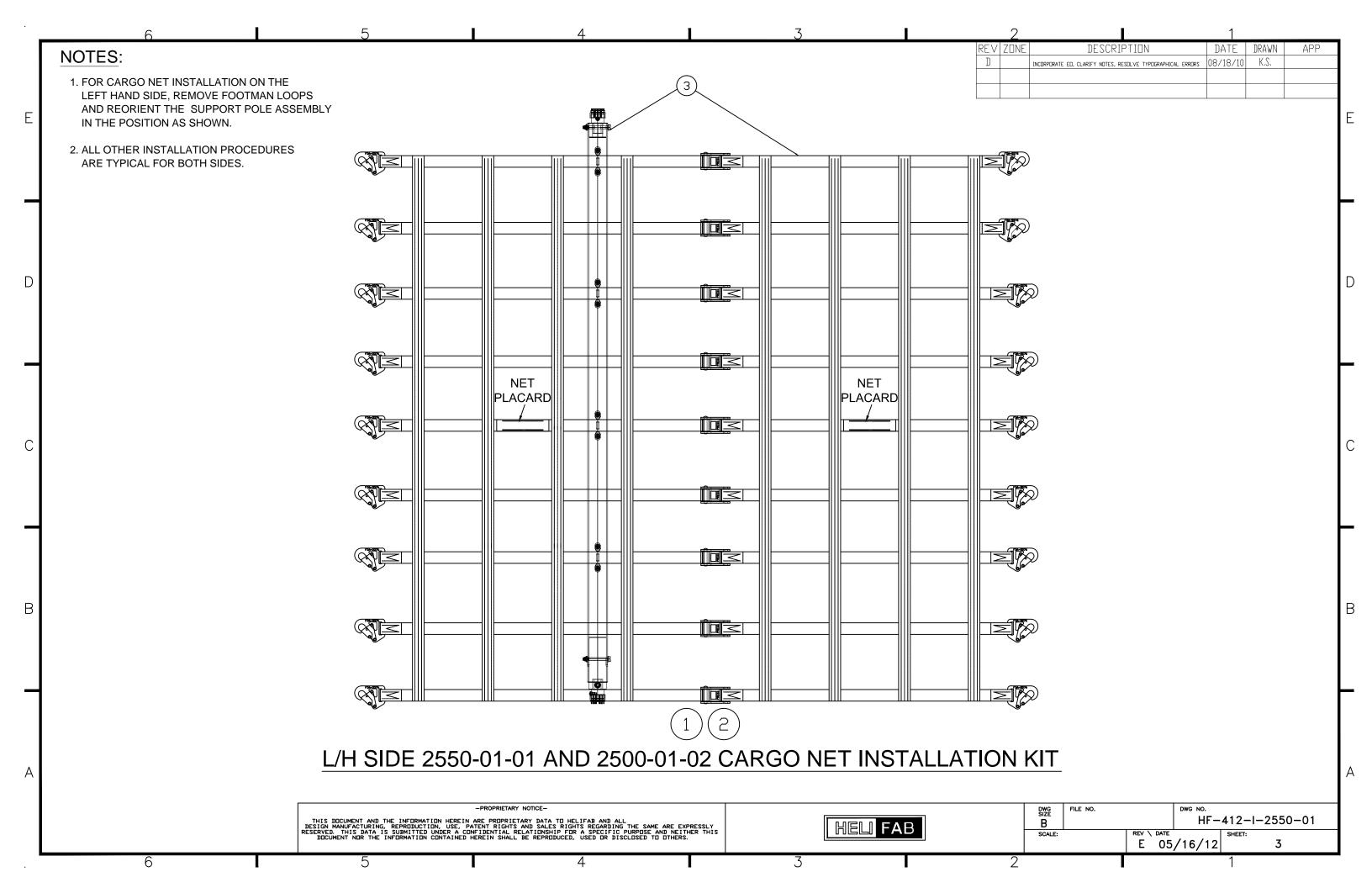
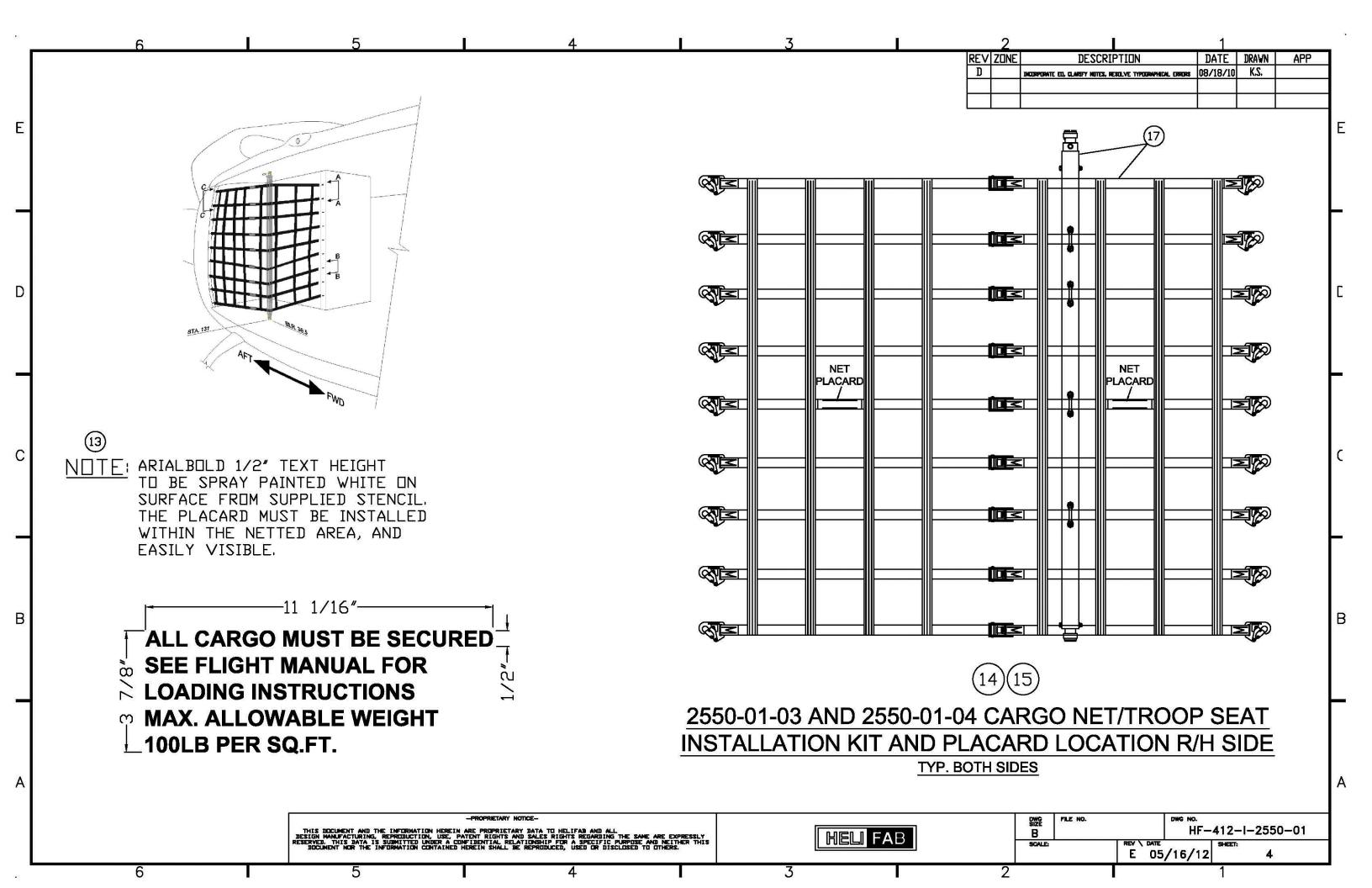
ITEM	QT	QTY REQ'D PER DASH NU			PART NUMBER	NOMECLATURE	STOCK SIZE		SIZE		MATERIAL	SPECIFICATIONS	VENDOR	SH	ZONE
NO.	-01 -02 -03	-03	-04 -05	-06 FART NUMBER	NUMECLATURE	DIA	THICK	WIDTH	LG	MA I EKIAL	2 LECTL ICALITIN2	VENDUR	N□	ZUINE	
1					2550-01-01	CARGO NET INSTALLATION KIT							HELIFAB		
2					2550-01-02	INSTALLATION KIT W/INTERIOR TRIM							HELIFAB		
3	1	1			2550-01-001	CARGO NET/SUPPORT POLE ASSEMBLY							HELIFAB		
4		2		2	2550-01-002	EYE BOLT SPACER/NUTPLATE ASSEMBLY							HELIFAB		
5	1	3	1	3	2550-01-0007	EYE BOLT				1-1/2" THREAD			HELIFAB		
6	17	13	17	13	2550-01-0008	EYE BOLT				1" THREAD			HELIFAB		
7		2		2	2550-01-0009	EYE BOLT				1/2" THREAD			HELIFAB		
8	A/R	A/R	A/R	A/R	AN960PD416	WASHER							HELIFAB		
9	18	18	18	18	NAS43DD4-24FC	SPACER									
10		2		2	NAS43DD4-16N	SPACER									
11		2		2	NAS6604-11	BOLT						ALT: AN4-X			
12		2		2	NAS43HT4-8	SPACER									
13	1	1	1	1	2550-01-0010	PLACARD					STENCIL	1/2" WHITE ARIALBOLD TEXT	HELIFAB		
14					2550-01-03	CARGO NET/TROOP SEAT INST. KIT							HELIFAB		
15					2550-01-04	TROOP SEAT INST. KIT W/INT. TRIM							HELIFAB		
16			1	1	2550-02-002	SUPPORT POLE ASSEMBLY							HELIFAB		
17			1	1	2550-02-001	TROOP SEAT NET/POLE ASSEMBLY							HELIFAB		
18			1	1	2550-02-0002	LOWER SEAT SUPPORT							HELIFAB		
19			2	2	2550-02-0003	HEAD STRIKE PAD							HELIFAB		
20			N/P	N/P	MS21042L4	NUT						EXISTING/NOT PROVIDED			
21			N/P	N/P	AN4-10A	BOLT						EXISTING/NOT PROVIDED			
22			N/P	N/P	205-072-712-003	SPRING						EXISTING/NOT PROVIDED	BELL HELICOPTER		
23			N/P	N/P	205-072-710-001	FITTING						EXISTING/NOT PROVIDED	BELL HELICOPTER		
24			N/P	N/P	205-070-743-001	SUPPORT						EXISTING/NOT PROVIDED	BELL HELICOPTER		
25			N/P	N/P	205-070-742-001	ВLОСК						EXISTING/NOT PROVIDED	BELL HELICOPTER		
26			14	14	MS27039-1-11	SCREW									
27			14	14	AN960PD10	WASHER									
28			N/P	N/P	AN4-7A	BOLT						EXISTING/NOT PROVIDED			
29			N/P	N/P	205-070-714-001	FITTING						EXISTING/NOT PROVIDED	BELL HELICOPTER		
30			N/P	N/P	205-070-716-001	ВLОСК						EXISTING/NOT PROVIDED	BELL HELICOPTER		
31			N/P	N/P	NAS1354DS7S15D	PIN						EXISTING/NOT PROVIDED			
32			N/P	N/P	NAS1455C00	CHAIN						EXISTING/NOT PROVIDED			
33			1	1	MS20470AD-4-X	RIVET									


THIS DOCUMENT AND THE INFORMATION HEREIN ARE PROPRIETARY DATA TO HALIFAB AND ALL DESIGN MANUFACTURING, REPRODUCTION, USE, PATENT RIGHTS, AND SALES RIGHTS REGARDING THE ARE EXPRESSLY RESERVED. THIS DATA IS SUBMITTED UNDER A CONFIDENTIAL RELATIONSHIP FOR A SPECIFIC PURPOSE AND NEITHER THIS DOCUMENT NOR THE INFORMATION CONTAINED HEREIN SHALL BE REPRODUCED, USED, OR DISCLOSED TO OTHERS.

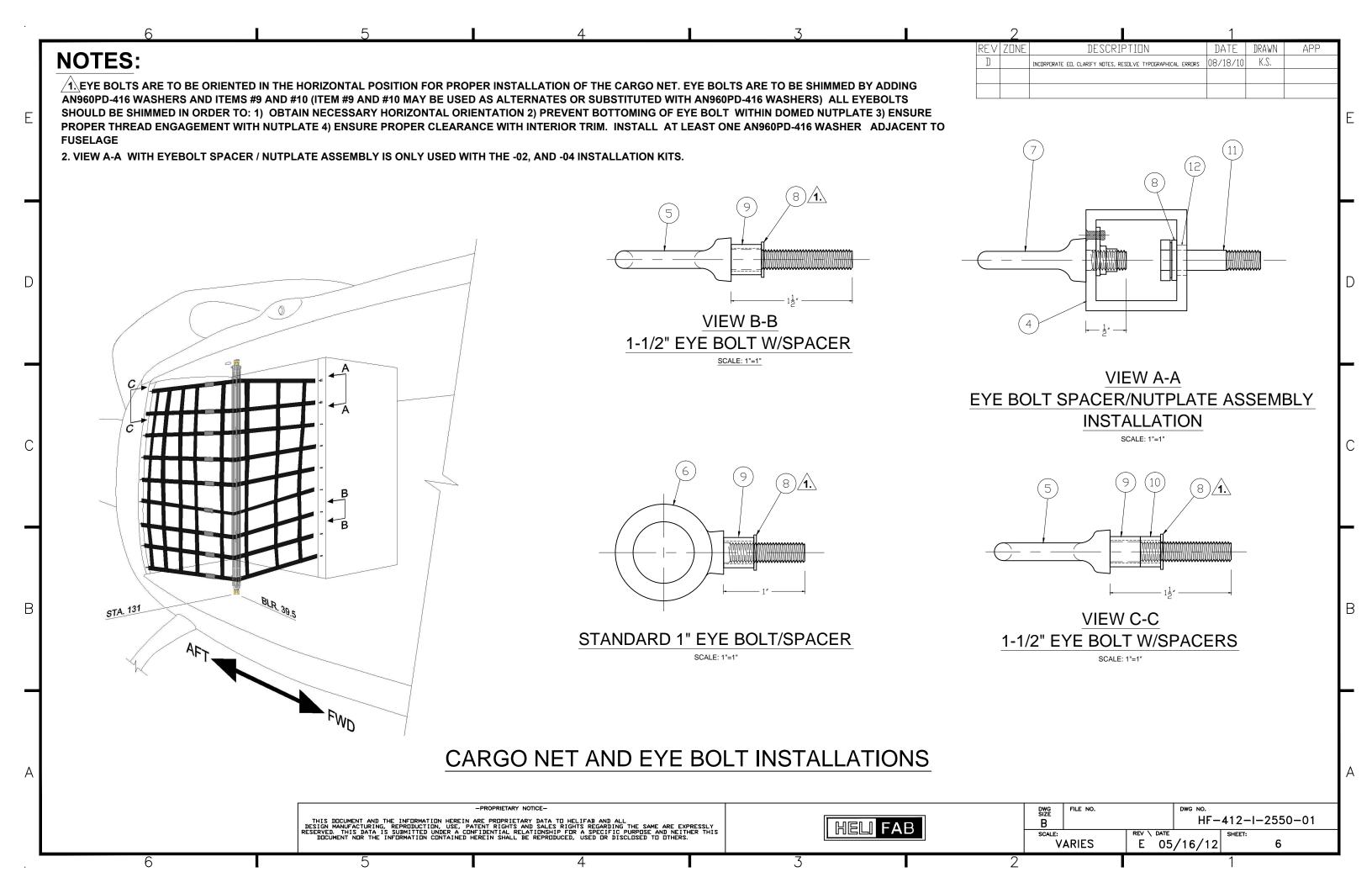
					TOLER	ANCES	DRAWN: CHECKED:	J.BROOM D GUIDRY	HELI FAB		
Е	INCORPORATE EO-HF-412-I-2550-01-3	05/16/12	J. HUVAL		UNLESS OTHER	WISE SPECIFIED	ENGINEERING:	K. ST. AUBIN	BROUSSARD, LA		
D	INCORPORATE EO, CLARIFY NOTES, RESOLVE TYPOGRAPHICAL ERRORS	08/18/10	K. ST. AUBIN		BREAK ALL SHARP EDGES		MAINTENANCE:		TITLE:		
С		02/26/10	J.B		DIMENSIONS A	_	QUALITY ASSURANCE:	M. EVANS	CARGO NET INSTALLATION		
	7.55 67.1136 1421 17.1111	, , , , , , , , , , , , , , , , , , ,	I D		ABBREVIATIONS PER MIL-STD-12D		- INITIAL RELEASE DATE:	09/10/06	OTTINGE THE	111011121111211	
B	AND NOTES PAGE	03/30/09	J.B			<u> </u>	STC NO:	ST09485RC	DRAWING NO:	HF-412-I-2550-01	
А	ADD NEW INST. / INCORPORATE EO-2550-I-01-1	06/09/08	J.B		<u>TOLERANCES</u> XXX ± .010	ALL FRACTIONS ±1/16"	NHA:		FILE NO:		
I/R	INITIAL	09/10/06	J.B		XX ± .03 X ± .1	ANGLES	DRAWING SIZE:	В	LATEST REV/DATE:	E 05/16/12	
REV.	DESCIPTION	DATE	DRAWN. BY	APP/SHEET	±1/2 degrees	+1/2 degrees	SCALE:		SHEET:	1 OF 10	

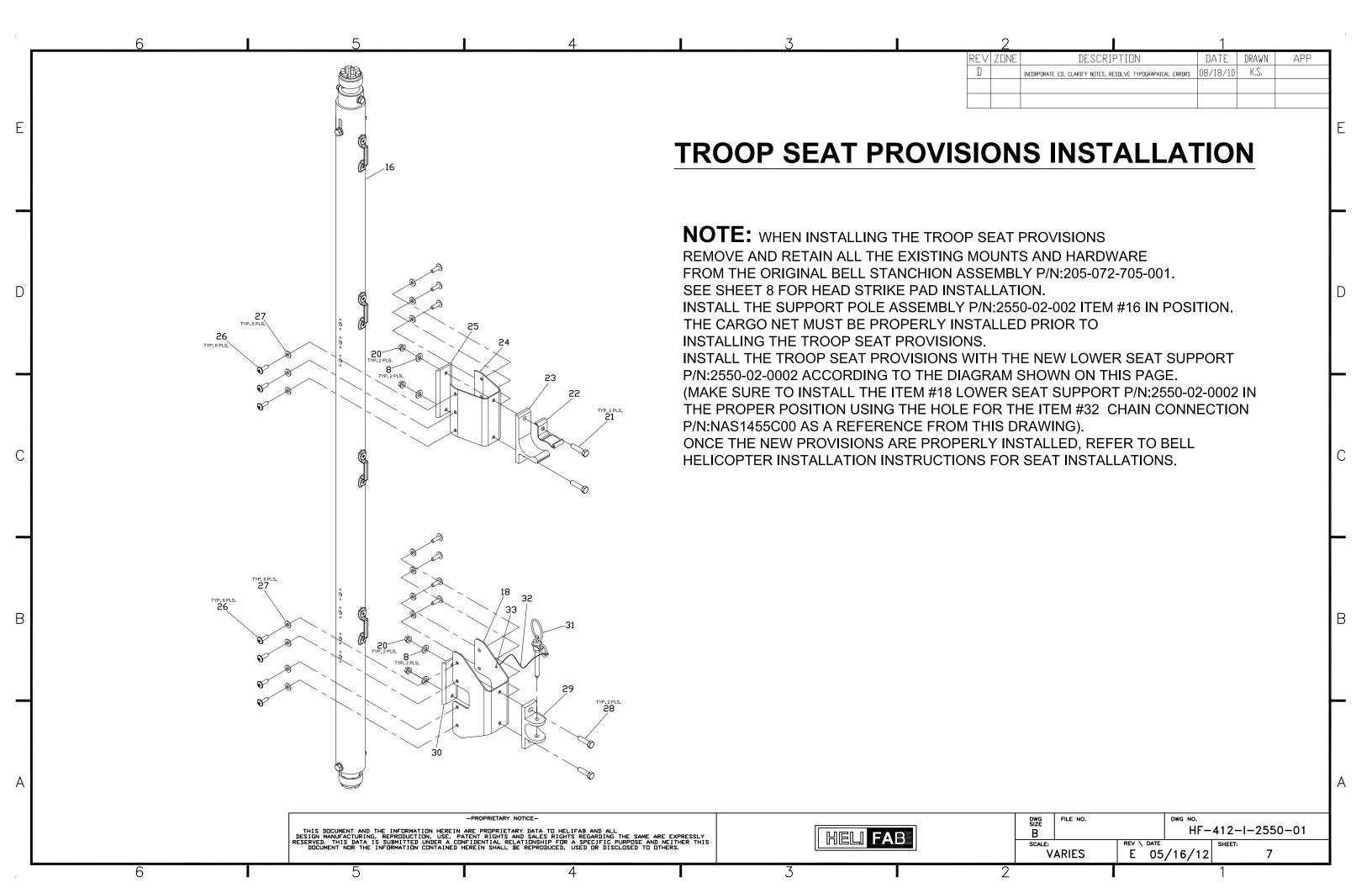


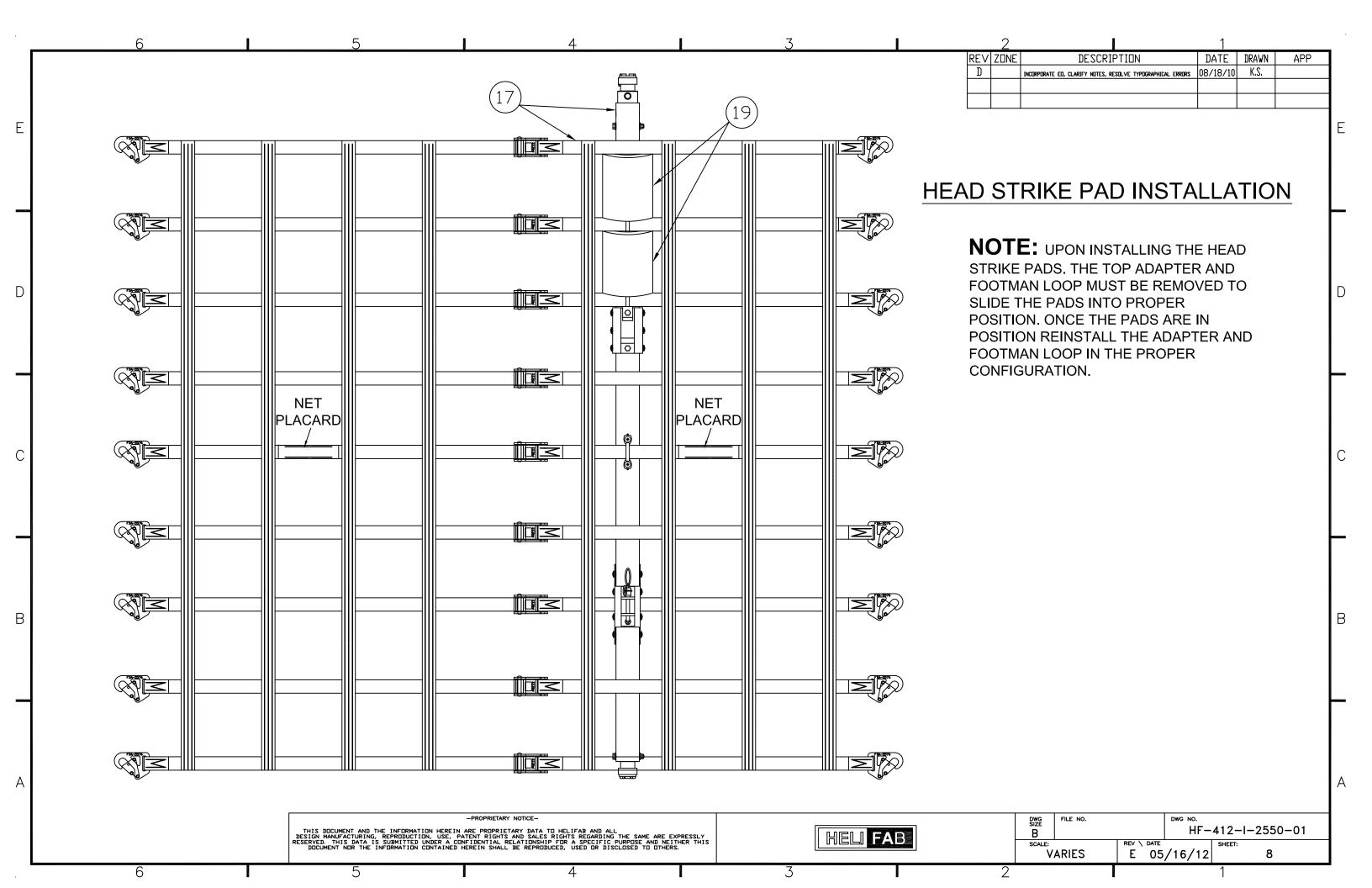


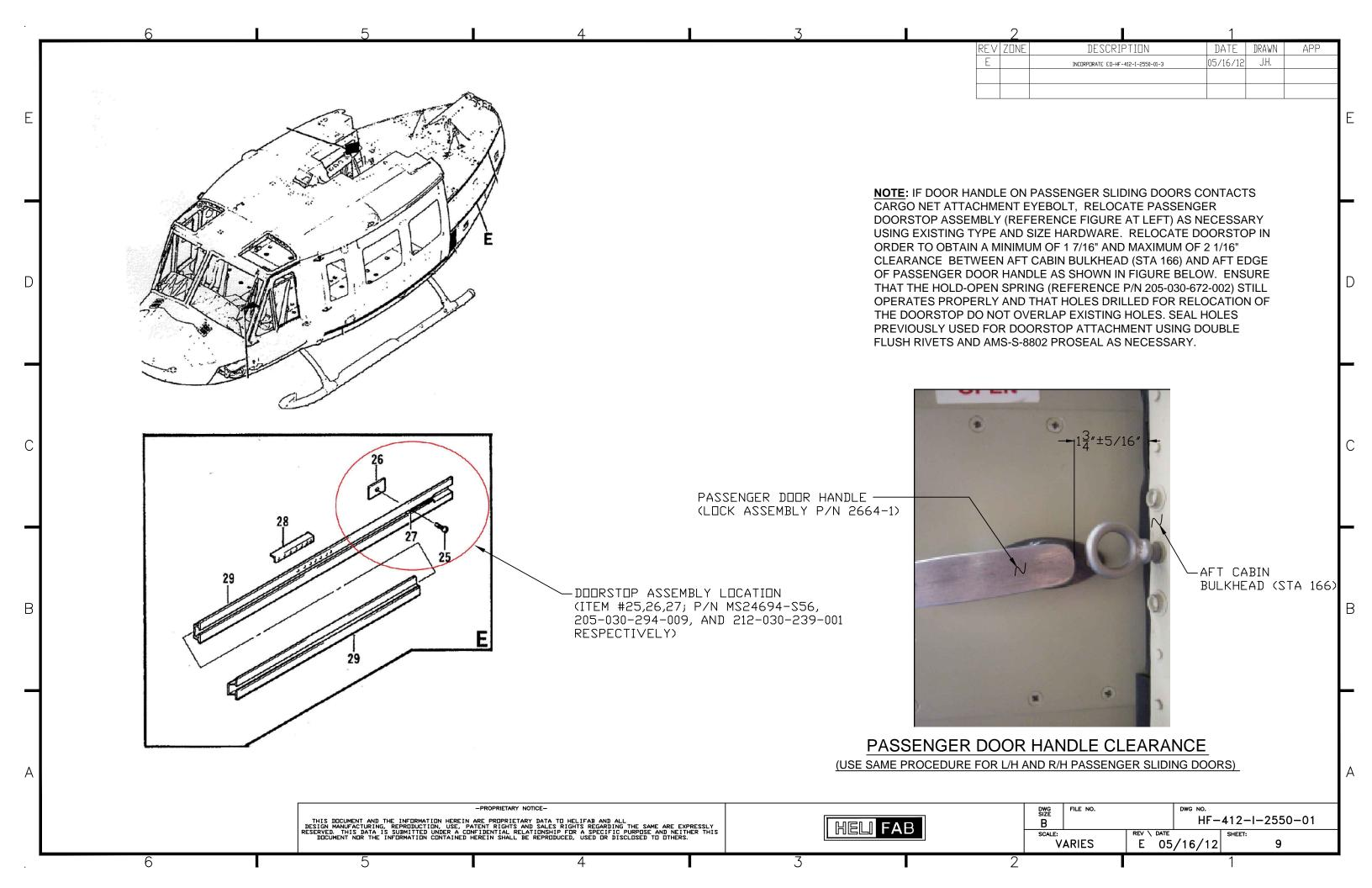












	6		5		4		3		2		1	
									REV ZONE INCORPOR	DESCRIPTION ATE EO, CLARIFY NOTES, RESOLVE TYPOGRAPHICAL ERRORS	DATE DRAWN 08/18/10 K.S.	APP APP
Ε	DRAWING NOTES:											F
-	1. FASTENER INSTALL					JLAR NO. AC 43	.13-1B. CHAPTEF	R 7, SEC. 7-1 1	THRU 7-89, PAG	ES 7-1 THRU 7-15.		
	2. ALODINE PROCESS	S - APPLY CHE	EMICAL FILM TRE	ATMENT AS PE	R MIL-C-5541.							
	3. SURFACE PREPERA	ATION - APPL	Y "PREKOTE" SUI	RFACE TREATM	MENT IAW MANUFA	ACTURE'S TECH	NICAL ORDER IN	NSTRUCTIONS	S.			
_	4. FINISH - APPLY SUP	PER KOROPO	N PRIMER 515X3	330 No. 34151 A	ND TOPCOAT FIN	ISH POLANE T,	F63H12 P/N 520	-9705 IAW MA	NUFACTURER'	S INSTRUCTIONS.		-
	5. EDGE DISTANCE:											
	UNIVERSAL HEAD - 2	2 TIMES SHA	NK DIAMETER									
D	COUNTERSUNK HEA	AD - 2 1/2 TIM	IES SHANK DIAME	ETER								D
	UNLESS OTHERWISI	E SHOWN										
	6. UNLESS OTHERWIS	SE SPECIFIED	BREAK ALL SHA	RP EDGES 0.01	5 X 45° OR .015R							
	7. TOLERANCES:											
	(DIMENSIONS ARE II	N INCHES UN	LESS OTHERWIS	E SPECIFIED)								
	TOLERANCES ON DE				GLFS + 2							
	ALL FRACTIONS + 1		0.0 .0 .0 0.0									
С	8. RIVET LENGTHS TO		INED DURING INS	ΝΟΙΤΑ Ι ΙΑΤΆ								С
	0. MVET ELMOTTIO TO	DE DETERMI		TALLATION.								
В												B
_												-
A												A
			THIS DOCUMENT AND THE INFORMA	-PROPRIETARY N		AME ADE EVENERAL V	Гппеп		DWG SIZE B	FILE NO. DWG N	o. HF-412-I-25	550-01
		RE	JESIAN MANUFACIURING, REPRODUCT ESERVED. THIS DATA IS SUBMITTE: DOCUMENT NOR THE INFORMATION	ITLIN, USE, PAIENT RIGHTS AND UNDER A CONFIDENTIAL RELA N CONTAINED HEREIN SHALL BU	RY DATA TO HELIFAB AND ALL ND SALES RIGHTS REGARDING THE SA ATIONSHIP FOR A SPECIFIC PURPOSE E REPRODUCED, USED OR DISCLOSED	TO OTHERS.			SCALE		SHEET:	0
	6		5		4		3		2		1	